LASKASAS®



Meet Pedro Neto, Chief Product Designer of Laskasas


Meet Pedro Neto, the visionary Chief Product Designer of Laskasas. With an unwavering passion for design and an unbreakable bond with his trusty pencil, Pedro has been shaping the aesthetic landscape of Laskasas Furniture Designs since 2016.

Pedro's creative mind has no boundaries when it comes to combining functionality and aesthetics throughout each design. His keen eye for detail and natural understanding of form and function make him the driving force behind the conception and creation of every piece that bears the Laskasas' name.












1. Choose high-quality outdoor furniture and accessories

Set the stage for outstanding outdoor living with Laskasas' weather and fire-resistant woods and long-lasting metals, guaranteeing style and durability that can withstand the elements while remaining pet-friendly, ensuring both you and your furry friends can enjoy the space worry-free, even with cat scratches.




2. Embrace modular seating

Discover the ultimate in relaxation with our modular sofas and armchairs, such as our products from this collection. Our versatile seating options can be assembled in multiple ways and be easily refreshed with new cushions and throws.



3. Less is more: Prioritise functionality

Create a welcoming space by embracing minimalism, allowing the lush beauty of nature and the sleek designs of Laskasas to stand out.



4. Incorporate nature into your design

Consider using natural materials in your design, such as stone pathways or wooden decking, to create a seamless transition between your outdoor space and its surroundings.






5. Design multiple living spaces

Define areas for dining, lounging and entertaining that mirror the functionality of indoor spaces while maintaining visual cohesion with consistent decorative elements.



6. Layer with texture and colour

Add depth and personality to your outdoor space with layers of texture and pops of colour from rugs, throw pillows, and other decorative accents.



7. Light with purpose

Create a warm atmosphere and highlight focal points with a thoughtful combination of ambient, task and accent lighting.

